9TH INTERNATIONAL CONFERENCE MINING AND ENVIRONMENTAL PROTECTION

MEP 23 PROCEEDINGS



9. Međunarodna konferencija RUDARSTVO I ZAŠTITA ŽIVOTNE SREDINE Zbornik radova

> Sokobanja 24-27.05.2023.





MINING AND ENVIRONMENTAL PROTECTION

24. – 27. May 2023., Sokobanja, Serbia

MINING AND ENVIRONMENTAL PROTECTION

PROCEEDINGS

Editor Prof. dr Ivica Ristović

Sokobanja

24-27th May 2023.

PROCEEDINGS

9th International Conference MINING AND ENVIRONMENTAL PROTECTION

Editor: prof. dr Ivica Ristović, Faculty of Mining and Geology, Belgrade

Reviewers:

dr Robert Šajn, Geological Survey of Slovenia, Ljubljana, Slovenia, dr Milan Kragović, Institute of Nuclear Sciences, Vinča, Serbia, dr Marija Stofmenović, Institute of Nuclear Sciences, Vinča, Šerbia, dr Aleksandar Cyjetić, University of Belgrade, Faculty of Mining and Geology, Serbla, dr Radule Tošović, Faculty of Mining and Geology, University of Belgrade, Serbia, dr Jasminka Alljagić, Geological Survey of Slovenia, Ljubljana, Slovenia, dr Gorazd Žibret, Geological Survey of Slovenia, IJubljana, Slovenia, dr Predrag Lazić, University of Belgrade, Faculty of Mining and Geology, Serbia, dr Vieroslav Molnar, BERG Faculty, TU Košice, Slovakia, dr Gabriel Fedorko, BERG Faculty, TU Košice, Slovakla, dr Zoran Despodov, Goce Delčev University Štip, N Macedonia, dr Jelena Gulicovski, Institute of Nuclear Sciences, Vinča, Serbia, dr Dragan Radulović, ITNMS Belgrade, Serbia, dr Dejan Ivezić, University of Belgrade, Faculty of Mining and Geology, Serbia, dr Želiko Vukelič, University of Ljubljana, Faculty on Natural Sciences and Engineering, Ljubljana, Slovenia, dr Goran Vižintin, University of Ljubljana, Faculty on Natural Sciences and Engineering, Ljubljana, Slovenia, dr Irma Dervišević, University of Priština, Faculty of Technical Sciences, Kosovska Mitrovica, Serbia, dr Marija Živković. University of Belgrade, Faculty of Mining and Geology, Serbia, dr Vladimir Milisavljević, University of Belgrade, Faculty of Mining and Geology, Serbia, dr Predrag Jovančić, University of Belgrade, Faculty of Mining and Geology, Serbia, dr Domenico Guida, University of Salerno, Italy, dr Vladimir Čebašek, University of Belgrade. Faculty of Mining and Geology, Serbia, dr Jelena Majstorović, University of Belgrade, Faculty of Mining and Geology, Serbia, dr Miloš Tanasijević, University of Belgrade, Faculty of Mining and Geology, Serbia, dr Ranka Stanković, University of Belgrade, Faculty of Mining and Geology, Serbia, dr Jelena Dokić, University of Priština, Faculty of Technical Sciences, Kosovska Mitrovica, Serbia, dr Ivica Ristović, University of Belgrade, Faculty of Mining and Geology, Serbia.

Editorial Board: dr Marija Živković, dr Dragana Nišić, dr Milanka Negovanović, dr Ivana Vasiljević, dr Danica Srećković Batoćanin, dr Biljana Abolmasov, dr Ranka Stanković, Marina Bukavac, dr Nevenka Đerić, and dr Suzana Lutovac.

Publisher: University of Belgrade, Faculty of Mining and Geology, Belgrade, Serbia

For publisher: Prof. dr Biljana Abolmasov, Dean

Technical design: M.Sc. Emilija Širadović

Printed by: SaTCIP, Vrnjacka Banja, 2023.

Copies: 200

ISBN 978-86-7352-389-7

The publication of this Proceedings approved by the Council of Faculty of Mining and Geology, University of Belgrade.

All Papers in Proceedings are reviewed.

This Proceedings was published with the financial assistance of the Ministry of Science, Technological Development and Innovation of Republic of Serbia.

ORGANIZER

UNIVERSITY OF BELGRADE, FACULTY OF MINING AND GEOLOGY, Belgrade Center for environmental engineering, Mining Department www.rgf.bg.ac.rs

COORGANIZERS

BERG FACULTY TU KOŠICE, SLOVAKIA www.fberg.tuke.sk

UNIVERSITY OF LJUBLJANA, FACULTY OF NATURAL SCIENCES AND ENGINEERING, SLOVENIA www.ntf.uni-lj.si

GOCE DELČEV UNIVERSITY IN ŠTIP, MACEDONIA www.ugd.edu.mk

GEOLOGICAL SURVEY OF SLOVENIA, LJUBLJANA, SLOVENIA www.geo-zs.si

UNIVERSITY OF BANJA LUKA, FACULTY OF MINING ENGINEERING, PRIJEDOR, REPUBLIC OF SRPSKA, BOSNIA AND HERZEGOVINA www.rf.unibl.org

ASSOCIATION OF MINING AND GEOLOGY ENGINEERS https://sirgs.org.rs

SCIENTIFIC COMMITTEE

dr Noam Lior, University of Pennsylvania, USA, dr Jorge Luis Loredo Perez, University of Oviedo, Oviedo, Spain, dr Srećko Stopić, RWTH Aachen University, Aachen, Germany, dr Adolfo Senatore, University of Salerno, Fisciano, Italy, dr Domenico Guida, University of Salerno, Fisciano, Italy, dr Michal Cehlár, BERG Faculty, TU Kosice, Slovakia, dr Andrea Rosová, BERG Faculty, TU Kosice, Slovakia, dr Daniela Marasová, BERG Faculty, TU Kosice, Slovakia, dr Gabriel Fedorko, BERG Faculty, TU Kosice, Slovakia, dr Vieroslav Molnár, BERG Faculty, TU Kosice, Slovakia, dr Marian Sofrako, BERG Faculty, TU Kosice, Slovakia, dr Nikoleta Husakova, BERG Faculty, TU Kosice, Slovakia, dr Željko Vukelić, University of Ljubljana, Faculty on Natural Sciences and Engineering, Ljubljana, Slovenia, dr. Goran Vižintin, University of Ljubljana, Faculty on Natural Sciences and Engineering, Ljubljana, Slovenia, dr Janez Rošer, University of Ljubljana, Faculty on Natural Sciences and Engineering, Ljubljana, Slovenia, dr Damjan Hann, University of Ljubljana, Faculty on Natural Sciences and Engineering, Ljubljana, Slovenia, dr Robert Šajn, Geological Survey of Slovenia, Ljubljana, Slovenia, dr. Jasminka Alijagić, Geological Survey of Slovenia, Ljubljana, Slovenia, dr Gorazd Žibret, Geological Survey of Slovenia, Ljubljana, Slovenia, dr Kristina Žužek Rožman, Institut Jožef Štefan, Ljubljana, Slovenia, dr Gasper Tavčar, Institut Jožef Štefan, Ljubljana, Slovenia, dr Zoran Despodov, FPTN, Štip, N. Macedonia, dr Dejan Mirakovski, FPTN, Štip, N. Macedonia, dr Vladimir Malbašić, University of Banja Luka, Faculty of Mining Engineering, Prijedor, Republic of Srpska, dr Lazar Stojanović, University of Banja Luka, Faculty of Mining Engineering, Prijedor, Republic of Srpska, dr Valentin Nedeff, Faculty of Engineering, University of Bacău, Romania, dr Liviu Moldovan, Petru Maior University of Tîrgu Mureş, Tîrgu Mureş, Romania, dr Alexandru-Viorel Pele, University of Oradea, Faculty of Management and Technological Engineering, Romania, dr Nikolae Ilias, University of Petrosani, Romania, dr Raycho Ilarionov Technical University of Gabrovo, Bulgaria, dr Jiri Fries, VŠB Technical University of Ostrava, Ostrava, Czech Republic, dr Hana Neradilová, VŠLG, Praha, Přerov, Bratislava, Czech Republic, dr Iveta Dočkalíková, VŠLG, Praha, Přerov, Bratislava,

Czech Republic, dr Sibila Borojević Šoštarić, University of Zagreb, Faculty of Mining Canada Patroleon P. Czech Republic, dr Sibila Borojević Šoštarić, University of Zagreb, Faculty of Mining, Geology, Petroleum Engineering, Croatia, dr Marta Mileusnić, University of Zagreb, Faculty of Mining, Geology, and Patrol. retroteum Engineering, Croatia, dr Marta Mileusnic, University of Lagreb, Faculty of Mining, Geology and Petroleum Engineering, Croatia, dr Nediljka Gaurina Medimurec, Faculty of Zagreb, Faculty of Lagreb, Patroleum ana Petroleum Engineering, Croatia, dr Nediljka Gaurina Medilika Medilika Gaurina Medilika Medi retroteum Engineering, Croatia, dr Karolina Novak Mavar, Ontvolonia, Groatia, dr Tatjana Geology and Petroleum Engineering, Croatia, dr Vlatko Marušić, TU Osijek, Croatia, dr Tatjana Groatia dr Marija Stoimenović Institutional Constitution of the Croatia dr Marija Stoimenović Institutional Croatia dr Marija Stoimenović Instituti Geology and Petroleum Engineering, Croatia, dr Viaiko Williasi, dr Marija Stoimenović, Institute of Stanivuk, Faculty of Maritime Studies, University of Split, Croatia, dr Marija Stoimenović, Institute of Nuclear Sciences Nuclear Sciences, Vinca, Belgrade, Serbia, dr Milan Kragović, Institute of Nuclear Sciences, Vinca, Relaredo S. Belgrade, Serbia, dr Jelena Gulicovski, Institute of Nuclear Sciences, Vinca, Belgrade, Serbia, dr Miroslav Sokić, ITNMS, Belgrade, Serbia, dr Dragan Radulović, ITNMS, Belgrade, Serbia, dr Mohair Stefanović, University of Niš, Faculty of Mechanical Engineering, Niš, Serbia, dr Nebojša Arsić, Stefanović, University of Niš, Faculty of Mechanical Engineering, Niš, Faculty of Mechanical Engineering, Niš, Serbia, dr Nebojša Arsić, Stefanović, University of Niš, Faculty of Mechanical Engineering, Niš, Serbia, dr Nebojša Arsić, Stefanović, University of Niš, Faculty of Mechanical Engineering, Niš, Serbia, dr Nebojša Arsić, Stefanović, University of Niš, Faculty of Mechanical Engineering, Niš, Serbia, dr Nebojša Arsić, Stefanović, University of Niš, Faculty of Mechanical Engineering, Niš, Serbia, dr Nebojša Arsić, Stefanović, University of Niš, Faculty of Mechanical Engineering, Niš, Serbia, dr Nebojša Arsić, Stefanović, University of Niš, Faculty of Mechanical Engineering, Niš, Serbia, dr Nebojša Arsić, Stefanović, University of Niš, Faculty of Mechanical Engineering, Niš, Serbia, dr Nebojša Arsić, Stefanović, University of Niš, Faculty of Mechanical Engineering, Niš, Serbia, Stefanović, University of Niš, Faculty of Mechanical Engineering, Niš, Serbia, Stefanović, Ste Faculty of Technical Sciences, Kosovska Mitrovica, Serbia, dr Srdan Jović, Faculty of Technical Sciences, Kosovska Mitrovica, Serbia, dr Gordana Milentijević, Faculty of Technical Sciences, Kosovska Mitrovica, Serbia, dr Ružica Božović, Faculty of Technical Sciences, Kosovska Mitrovica, Serbia, dr Milenko Petrović, Faculty of Technical Sciences, Kosovska Mitrovica, Serbia, dr Ivica Jakovljević, Faculty of Technical Sciences, Kosovska Mitrovica, Serbia, dr Irma Dervišević, Faculty of Technical Sciences, Kosovska Mitrovica, Serbia, dr Nataša Elezović, Faculty of Technical Sciences, Kosovska Mitrovica, Serbia,, dr Biljana Abolmasov, University of Belgrade, Faculty of Mining and Geology, Serbia, dr Aleksandar Milutinović, University of Belgrade, Faculty of Mining and Geology, Serbia, dr Radule Tošović, University of Belgrade, Faculty of Mining and Geology, Serbia, dr Aleksandar Cvjetić, University of Belgrade, Faculty of Mining and Geology, Serbia, dr Zorica Lazarević, University of Belgrade, Faculty of Mining and Geology, Serbia, dr Vladimir Čebašek, University of Belgrade, Faculty of Mining and Geology, Serbia, dr Vesna Ristić-Vakanjac, University of Belgrade, Faculty of Mining and Geology, Serbia, dr Nikola Lilić, University of Belgrade, Faculty of Mining and Geology, Serbia, dr Dragan Ignjatović, University of Belgrade, Faculty of Mining and Geology, Serbia, dr Predrag Lazić, University of Belgrade, Faculty of Mining and Geology, Serbia, dr Vladimir Milisavljević, University of Belgrade, Faculty of Mining and Geology, Serbia, dr Tomislav Subaranović, University of Belgrade, Faculty of Mining and Geology, Serbia, dr Aleksandra Tomić. University of Belgrade, Faculty of Mining and Geology, Serbia, dr Ivica Ristović, University of Belgrade, Faculty of Mining and Geology, Serbia.

ORGANISING COMMITTEE

President of the organising committee: dr. Ivica Ristović, Belgrade, Serbia

Vice presidents of the organising committee: dr Gabriel Fedorko, Košice, Slovakia, dr Goran Vižintin, Ljubljana, Slovenia, dr Robert Šajn, Ljubljana, Slovenia, dr Zoran Despodov, Štip, Republic of Macedonia, dr Vladimir Malbašić, Prijedor, RS, Bosnia and Herzegovina, dr Tomislav Šubaranović, Belgrade, Serbia.

Organizing committee: dr Nikoleta Husakova, Košice, Slovakia, dr Jozef Cambal, Slovakia, dr Jan Feher, Slovakia, dr Damjan Hann, Slovenia, dr Zoran Despodov, Štip, Republic of Macedonia, dr Nataša Elezović, Kosovska Mitrovica, Serbia, dr Vladimir Milisavljević, Belgrade, Serbia, dr Dragana Nišić, Belgrade, Serbia, dr Stevan Đenadić, Serbia, dr Krstimir Pantić, Kosovska Mitrovica, Serbia, MSc Milena Lekić, Belgrade, Serbia, MSc Andrijana Nedeljković, Belgrade, Serbia, MSc Neda Nišić, Belgrade, Serbia, MSc Miodrag Ristović, Belgrade, Serbia, MSc Uroš Pantelić, Belgrade, Serbia, MSc Serbia, BSc Ognjen Adamović, Serbia, BSc Nadežda Petrović, Belgrade, Serbia, BSc Nevena Stojković, Serbia, BSc Natalija Pavlović, Serbia, Nevena Djurdjev, Serbia, Maja Petrović, Serbia.



9th International Conference

MINING AND ENVIRONMENTAL PROTECTION

May 2023, Serbia

THE APPLICATION OF BIOCHAR ONTO SOILS-BENEFIT FOR OVERALL ENVIRONMENT

Zorica Lopičić¹, Domenico Morabito², Tatjana Šoštarić¹, Jelena Milojković¹, Anja Antanasković¹, Yassine Chafik², Sylvain Bourgerie²

¹Institute for Technology of Nuclear and other Mineral Raw Materials, Belgrade, Serbia ²University of Orleans, INRA USC1328, LBLGC EA 1207, Orléans, France *z.lopicic@itnms.ac.rs*

Abstract: Biochar-stable, solid, carbon rich material has gained interest in the last decades as a versatile material for waste reduction whose applications in various fields can increase the efficacy of the circular economy. Biochar has demonstrated possibilities in the field of reducing negative environmental impact of different process, positive effects on climate change and sustainable energy support. All of this is connected to the biochar's intrinsic properties, impacted by certain variables such as feedstock type, pyrolysis conditions, materials modifications etc. Biochar and its application is typical example on how waste resources are upcycled to make a material which can be further used towards environment improvement. It has potential to be used as one of the climate change mitigation options, in agriculture, wastewater treatment, anaerobic digestion and various other sectors. This paper describes some of the possible uses of biochar, with special accent paid on its application onto the soil.

Keywords: biochar, pyrolysis, contaminated soil, agriculture, circular economy

1. INTRODUCTION

The population growth, continuous non-renewable resources depletion and serious environmental threats caused by industrial growth, induce the necessity of the solutions based on circular (bio)economy which might help in achieving more sustainable future. According to the data from 2019 presented by the Food and Agriculture Organization (FAO), food processing industry is the fastest growing industry sector in the world, where the global demand for food is expected to rise by app. 60% by 2050. Food production generates significant amounts of waste, especially in fruits/vegetables processing industries (FVPI), where biodegradable lignocellulosic waste (LCW) represents app. 25-30% of the raw materials [1]. This biomass includes peels, rind, seeds, core, stones, pods, shell, pomace, etc. In most cases, this type of waste is landfilled, representing unsustainable practice with environmental hazards. Besides rising of greenhouse gases (GHGs), pollutant leachates and chemical as well as biochemical oxygen demand, it exemplifies wasting of food commodities, land, water, fertilizers, chemicals, energy and labor. The reduction of negative impacts of generated LCW might be achieved by applying the concept of a circular economy, which takes primary and secondary LCW from FVPIs and finds their further beneficial purpose.

The complex bio-structure of LCW allows its thermo-chemical conversion into high surface carbon rich material with abundant functional groups, biochar, with multifunctional environment remediation role [2]. Solid biochar has a multi-scale application, ensuring carbon sequestering and reducing GHG emissions at the first place [3]. The application of biochar is a potential avenue for valorization of non-edible waste into environment protection purposes, where the water purification and soil remediation represent one of the main options. According to Shackley et al [4], biochar represents the porous carbonaceous solid material produced by thermochemical conversion of organic materials in an oxygen-depleted atmosphere which has physiochemical properties suitable for the safe and long-term storage of carbon in the environment and, potentially, soil improvement. Biochar is prepared through thermochemical conversion of various biomasses

under limited oxygen conditions at particular temperature, where the effective transformation of chemical composition and physical state of the starting biomass is occurring. In slow pyrolysis, the cher elements of biomass undergo to the process of de-polymerization, decomposition and cross-linking, w results in a carbon-rich material-biochar. Many authors claim that biochar is a possible replacement activated carbon due to its surface functional groups, porous structure, non-carbonized components and specific surface area [2,5]. Most commonly raw biomasses used for biochar production are marine/aq organisms, industrial bio-wastes, and animal manure, forest and agriculture residues [6]. In order to imp biochar physio-chemical properties, functionalization, metal oxide impregnation and surface oxidation biochar might be done [7]. Biochar can support local circularity by its application in a variety of proce such as pesticide sorption, water decontamination, immobilization of heavy metals, nutrient retention, conditioning and also as a replacement of activated carbon [2]. Thanks to its chemical (pH, C hydrophobicity, aromatic carbon structure) and physical (porosity, surface area) properties, biochar is known to lower heavy metal bioavailability, lower Al and Fe toxicity to plant roots and microorganic increase plant nutrient availability, act as a liming agent, raise soil pH, improve soil structure, lower nutrient leaching, and improve nutrient use efficiency [7]. Biochar has also found its application in o various industry fields such as animal feeding, improvement of anaerobic conditions in bio-refin processes, water depollution, catalysis production, energy source etc. Summarized application of n biochar applications is presented at Figure 1.

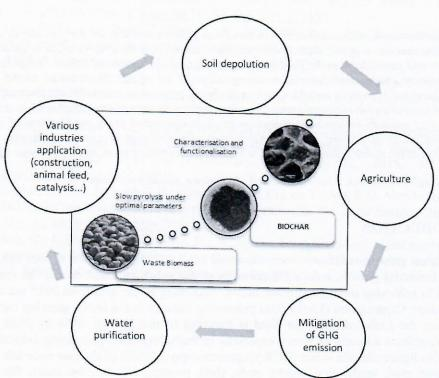


Figure 1. Route of biochar production and its various applications

The application of biochar results in decreasing of the amount of untreated waste on landfills, directly reducing GHG emission, and thereby accomplishing the circular economy based environmy management. The production of biochar from biomass waste serves as one of the most sustainable we to treat waste because it requires less energy for its conversion compared to other techniques [2].

This paper analyses the application of biochar on the basis of previous studies, with special accent put remediation/stabilization of toxic metals present in soil; it also presents benefits of biochar utilization agriculture, describing positive effects on the crops growth. This might give an opportunity toward developing a stronger CE in Serbia, promoting the use of nutrients present in various waste streams energy and environment clean-up, as well in agricultural practice.

2. SOIL POLLUTION IN SERBIA

Biomass burning and composting are often employed in agricultural practices as waste management methods, thus contributing to nearly 13.5 % of the total anthropogenic emissions of the GHG [8]. The impacts of biochar on soil physicochemical and biological properties is well known; high porosity, large specific area, and alkalinity of biochar can change soil pH value and redox potential (Eh), together with improvement of soil organic matter retention, and the water-holding capacity [8]. In Serbia agricultural land dominates with over 54.7% of the total territory of the country. Forests and semi-natural areas cover almost 39.96% of the country (deciduous forests - 27%), while land classified as artificial areas covers almost 3.69% of the territory, and the remaining approximately 1.65% is classified as wetlands and water basins.




Figure 2. Agricultural land usage (%) in Central Serbia and Provance of Vojvodina

Central Serbia is dominated by soils with weakly acidic and acidic reactions, carbonate-free and weakly carbonate, weakly humus to humus, with very low and low easily accessible phosphorus and soil with optimal and high content of easily accessible potassium. The Province of Vojvodina is dominated by weakly alkaline soils, differently provided with carbonates, weakly humus to humus, with different content of easily accessible phosphorus and soils from optimal to high content of easily accessible potassium.

The results of the analysis of easily accessible phosphorus show that the largest number of samples of arable land and gardens, orchards and meadows and pastures are in the class of very low and low content (P2O5<5 and 5-10 mg/100g), while vineyards are mostly in the class of low content of accessible phosphorus (5-10 mg/100g). The results of agricultural land fertility in 2019 show that the largest number of samples has a low content of organic carbon content. The measured average content of organic carbon in agricultural land of the Republic of Serbia at a depth of 0-30 cm is 1.87% and belongs to the category of low content.

Pollution situation of agricultural land in Central Serbia and Vojvodina indicates that in individual cases the remediation values of certain parameters were exceeded [9]. The control of fertility and content of dangerous and harmful substances in the lands under plum orchards of the Šumadija area was conducted at more than fifty locations with a total of 106 samples at depths of 0-30 cm and 30-60 cm. The results of the analysis of 53 samples at a depth of 0-30 cm show exceeding the limit value for Cu, Zn, Ni, Co and Hg. The pollution situation of agricultural land in Vojvodina also indicates exeding values of metals such as Cd, Hg, Ni, Cu and Zn, while remediation values were exceeded for Cu in 17 samples (3.81%) out of a total of 447 tested samples at a depth of 0-30 cm.

In 2018/2019, the degree of endangerment of land from chemical pollution in urban zones in 18 major cities was monitored, and total of 397 samples were examined. The most frequent exceeding of limit values was recorded for Zn, Cu, Ni, Co, Cd, PCB and DDE/DDD/DDT.

The Serbian Environmental Protection Agency [9] report, published in 2020, showed that there are 213 contaminated or potentially contaminated sites. Among the other pollutants, metals such as: Cu, Zn, Ni, Co, Pb, Cd and As are mainly present, often exceeding the maximum acceptance threshold. The area degraded by ore extraction is 195.35 ha, while the area degraded by tailings disposal is 85 ha. Negative impacts of tailings disposal onto environment are widely present and, unfortunately, well known. Mine tailings have a negative impact on water, land and air in his immediate vicinity. For example, mine tailing from Grot mine flotation represents unique source of contamination for the wider area around the source,

inducing releasing of huge amounts of HM [10]. The results presented [10] indicate high concerning of Zn, Cd and Pb from the tailings and the nameless water, and Pb and Fe from Seliski classified in the third and fourth class. This water cannot be used as drinking water or for irrigation high contents of Cu, Zd, Zn and Pb, posing risk to human health. Lands in the vicinity of mainly processed and the main source of the soil pollution is the mineralized dust, blown tailings. HM are above the limit in the soil, and below the remediation concentration, while the of Pb, Zn and Co are in the depressive range. The presences of heavy metals in soil are a potential threat to the local agriculture population. In deposition tanks, placed around flotation application was found to depend on micro locations of tanks and cumulative time interval. The contents of Pb, Zn, Hg and Cd were found in the vicinity of the flotation.

3. TOXIC METALS IMMOBILIZATION BY BIOCHAR

For the immobilization of toxic metals in contaminated soils, a variety of amendments have been including biochar, lime, fly ash, activated carbon, green waste, compost, and different mineral Typically alkaline, biochar has large surface areas with numerous active functional groups that variety of cations. As a result, biochar can lower the availability, mobility, and leachability of post-hazardous elements in contaminated soil as well as the uptake of those elements by plants [12].

Gong et al., (2022) [13] summarized the most recent studies (until 2021) on biochar's immobilize soil heavy metals (HMs), by both pristine and modified biochar. The two types of Hamber contaminate soil are oxy-anionic HMs (As and Cr) and cationic HMs (Pb, Hg, Cd, Cu, Ni, Zn, materials demonstrated different immobilization mechanisms and effects for the immobilization present pollutants. By modifying biochar with compounds that can precipitate with As, the toxoxy-anionic As can be reduced. Modifying the biochar with reducing materials is the most technique to remove of oxy-anionic Cr(VI). Therefore, precipitation and reduction of oxy-anionic by pristine biochar/modified biochar are the main mechanism for reducing HMs toxicity. HMs cationic can be successfully immobilized by pristine biochar. While cations are primarily adsorbed exchange, complexation, and precipitation, oxyanions are mainly adsorbed by electrostatic adsorption redox reactions. Ion exchange, electrostatic interaction, precipitation, physical adsorption complexation are some of the mechanisms utilized by biochar to adsorb and immobilize heavy metals and the property of the property of

Sachdeva et al., (2023) [15] gathered from more than 200 publications related to the immobilization effects of biochar in agricultural soil and its effects on soil from various perspectives. Cationic heavy metals (Publication and uptake by plants were effectively reduced by pristine biochar, while mobilization and uptake by plants were effectively reduced by pristine biochar, while mobilized heavy metals in the soil but also increased soil fertility and agricultural productivity.

Based on a literature review, Gao et.al. (2022) [16], observed that in the mining soil remediation field study, biochar is gaining more and more interest. Factors affecting biochar remediation of contamination in the soils are: soil properties, biochar properties, application amount, particle size, and combinaterials. The main factor affecting how well biochar immobilizes heavy metals in mining soils is the of the soil. Biochar enhances the physicochemical characteristics of soil while providing numbers of plant and microbial growth, by changing the soil's composition and the species of the metals, lowering their bioavailability. In this paper was emphasived that it is necessary to establish standardized procedures for employing biochar to remediate mined soil.

Wang et al., (2021) [17] concluded based on numerous studies that the soil environment has a significant impact on the actual immobilization effect of biochar. The actual immobilization impact of biochar can be considerably influenced by biotic factors like earthworms, microbes, and plant roots as well as abiochar's including soil pH, redox potential, DOM (Dissolved Organic Matter) content, acid rain, and biochar's physical and chemical characteristics. Several studies confirmed that biochar immobilization is effective over a period of at least 2-3 years, or even 5 years.

4. BIOCHAR as ALTERNATIVE to CHEMICAL FERTILIZERS

The demand for food security is constantly increasing with the world population growth. Although the global food production has benefitted from application of chemical fertilizers, their intensive use has emerged environmental problems, such as hardened soil, decreased soil fertility, polluted soil, water and air and the release of greenhouse gases. An alternative to chemical fertilizers that can be sourced in abundant amounts, promoting global food production, reducing GHG gases and positively affecting soil health and quality, biochar appears as an important promising solution [18].

The effects of biochar on plant growth are very positive. Yadav et al. (2016) [19] have examined influence of biochar (made from *Napier grass*) on the growth of plants in both neutral and acidic soil. In the case of neutral soil, the growth of plants was faster compared to the control even though the number of seeds germinated was comparable. The mean heights of the plants on the 20th day were app. 20% for the case of biochar amended soil compared to the control. This was attributed to the addition of biochar which influence the soil porosity, pore-size distribution and soil—water relations as seen through the high water retention capacity of the applied biochar. Also, in comparison to the control, the dried weights of 10 plants from biochar amended pots were higher by 30% (for 0.25% w/w of biochar). In acidic soil, addition of biochar didn't change remarkably the plant heights, but the number of seed germinations increased with an increase with biochar addition up to 57% (at biochar loading of 0.25% w/w). It was attributed to the acid neutralization effect (presence of carbonates as seen through the IR spectra), and the pH of the biochar (11.14) which suggested that biochar addition to the acidic soils provides the much necessary pH elevation that promotes an enabling environment for plant growth. In addition, the dried weights of the plants from the biochar amended pots were higher by 15% than in the control.

Effect of biochar amendment on growth and heavy metal availability to the wheat crop was examined by Pandey et al., (2022) [20], who showed that HM stress hindered the development of wheat plants. The germination rate, shoot length and shoot dry weight of wheat plants were 46.6%, 15.26 cm, and 0.61 g, respectively, under the control set-up. By addition of biochar (3%) made from *Lantana* plants, these values increased by 50.2%, 16.12%, and 90.16% as compared to the control setups. This was attributed to boosting the synthesis of chlorophyll content and improves photochemical reactions and photosynthesis efficacy in leaves when biochar was applied in crop fields. Also, they assumed that biochar addition in soils promotes plant roots to grow deeper into the soil, making water and nutrients adsorption easier. The same authors also analyzed the content of heavy metals in wheat crops harvested from control and biochar amended soils. After 120 days, the accumulated concentrations of Cr, Cd, Cu, Pb, Ni, Zn, Mg, and Fe in the harvested plant shoots from the control set-up were 27.57, 0.62, 22.25, 0.89, 3.03, 21.55, 143.67, and 234 mg kg, respectively. These values drastically decreased after application of two types of biochars, as can be seen from Figure 3.

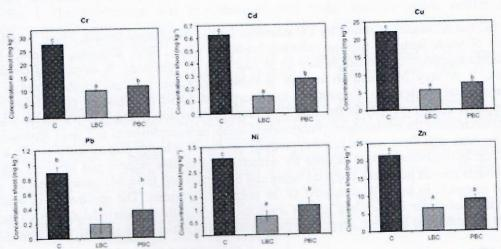


Figure 3. Heavy metal concentration in wheat plant biomass harvested from control and different setups of biochar [20]

The application of biochar onto the soil greatly increased the soil and plant enzymatic action improvement of nutrients level, porosity, moisture contents, carbon supply, etc., which affected the microbial processes in the soil ecosystem. This could be linked to a reduct availability during the stabilization process, which helps to alleviate microbial metabolic results. Khan et al. (2020) found that adding biochar to soil contaminated by lead, increased the enzyprofiles [22]. The decrease in lead toxicity to associated microbial species could be immobilization of metals by biochar and its assisted chemical transformations into insoluble for Biochar also affects the diversity and composition of the soil microbial communities, contribusion microbial interactions and adjusting the soil nutrient cycle [23]. The microbes get attached biochar micro pores by hydrophobic attraction, electrostatic forces, and become more resistant [24]. Simultaneously, presence of the microbes on biochar surface significantly increases biomass carbon in soil compared with chemical fertilizers. Some studies showed that a microbial community structure and an increase in microbial action due to biochar application heightened the N and P retention in the soil [25].

Zhang et al., (2023) showed that under normal storage conditions, biochar is prone to colonization large number of beneficial microorganisms (*g_Streptomyces*, *g_Pseudonocardia*, *g_Amycolato*) the storage environment and the amount of colonization increased when such biochar is applied [26]. The authors believe that after biochar application to the soil, the relative abundance of biochar changed due to differences in the soil environment the basic composition of the microbial community remained almost constant. Zhai et al., (2023) studied the response of N₂O related microorganisms to addition of biochar into chicken manure discovered the alteration of the compost microenvironment due to change in the structure of the related bacterial community [27]. They have noticed that *Ornithinibacillus* became the microorganism playing a regulatory role in the nitrification process, by denitrification inhibition reducing N₂O emissions. Wang et al., (2023) studied long-term effects of biochar retention on nitrogen supply capacity of bulk and rhizosphere soil in brown earth, showing that the application rates significantly enhanced soil organic matter, and total nitrogen, and improved pH bulk and rhizosphere soils [28].

However, some studies reveal that biochar overuse can jeopardize microorganisms due to its potential absorb toxins, such as HMs and pesticides, and then to release them from the biochar surfaces [29]. According to Nguyen et al., (2016) biochar also may result in a decrease in bioavailability and mobility of many pollutants [30]. All those findings confirm that some of these issues have to be studied in more detail reveal the positive or negative effects depend on the biochar characteristics and to soil types.

5. CONCLUSION

The EC has set targets common for EU countries for the waste management, which include measures re-use of waste items as well as reducing landfilled waste. Since Republic of Serbia is one of candidate countries, its politics should be in line with EU demands. In developing countries, such Serbia, it is very important to use all possible renewable sources for the energy, material environmental applications. Currently, a huge surplus of waste biomass, are either landfilled or burnimproperly, usually directly in the land. The proper conversion of this waste biomass into the bioch might circumvent the environment problems and create new employment and more economic advantage. Biochar with high fixed carbon content, properly produced, is highly porous material with a large surfact area rich in functional groups capable for adsorption of soluble organic and inorganic nutrients, which immobilize present pollution, provides better soil properties and favorable environment for the growth useful microbes in the soil, compared to the chemical fertilizers. The application of biochar as a smaller conditioner in the plant growth trials showed significant beneficial effects on increased plan height and enhanced biomass, supporting its possible applications as an alternative to chemical fertilizers.

Acknowledgment: This work was supported by the Ministry of Science, Technological Development and Innovation of the Republic of Serbia (grant no 451-03-47/2023-01/200023)

REFERENCES

- Kumar, H., Bhardwaj, K., Sharma, R., Nepovimova, E., Kuča, K., Dhanjal, D.S., Verma, R., Bhardwaj. P., Sharma, S., Kumar, D. Fruit and Vegetable Peels: Utilization of High Value Horticultural Waste in Novel Industrial Applications. *Molecules* 2020, 25, 2812, https://doi.org/10.3390/molecules25122812.
- 2. Singh, E., Mishra, R., Kumar, A., Shukla, S.K., Lo, S.L., Kumar, S. Circular economy-based environmental management using biochar: driving towards sustainability. *Process Saf. Environ. Prot.* 2022, 163, 585-600, https://doi.org/10.1016/j.psep.2022.05.056.
- 3. Matovic, D. Biochar as a viable carbon sequestration option: Global and Canadian perspective. *Energy 2021*, *36*, 2011-2016, https://doi.org/10.1016/j.energy.2010.09.031.
- 4. Shackley, S., Sohi, S., Ibarrola, R., Hammond, J., Mašek, O., Brownsort, P., Cross, A., Prendergast-Miller, M., Haszeldine, S. Biochar, Tool for Climate Change Mitigation and Soil Management. In: Meyers, R.A. Eds., Encyclopedia of Sustainability Science and Technology. Springer, New York, 2012, pp 845–893.
- 5. Zhou, Y., Qin, S., Verma S., Sar, T., Sarsaiya, S., Ravindran, B., Liu, T., Sindhu, T., Patel, A.K., Binod, P., Varjani, S., Rani Singhnia, R., Zhang, Z., Awasthi M.K. Production and beneficial impact of biochar for environmental application: A comprehensive review. *Bioresour. Technol.* 2021, 337, 125451, https://doi.org/10.1016/j.biortech.2021.125451.
- 6. Yang, W., Feng, G., Miles, D., Gao, L., Jia, Y., Li, C., Qu, Z. Impact of biochar on greenhouse gas emissions and soil carbon sequestration in corn grown under drip irrigation with mulching. *Sci Total Environ.* 2020, 729, 138752, https://doi.org/10.1016/j.scitotenv.2020.138752.
- 7. Kumar, A., Singh, E., Mishra, R, Kumar, S. Biochar as environmental armour and its diverse role towards protecting soil, water and air. *Sci Total Environ.* 2022, 806, 150444, https://doi.org/10.1016/j.scitotenv.2021.150444.
- 8. Abhishek, K., Shrivastava, A., Vimal, V., Gupta, A.K., Bhujbal, S.K., Biswas, J.K., Singh, L., Ghosh, P., Pandey, A., Sharma, P., Kumar, M. Biochar application for greenhouse gas mitigation, contaminants immobilization and soil fertility enhancement: A state-of-the-art review. *Sci Total Environ.* 2022, 853, 158562, https://doi.org/10.1016/j.scitotenv.2022.158562.
- 9. http://www.sepa.gov.rs/download/zemljiste/KaDekontaminacijiZemljista.pdf. (accessed on 26th April 2023)
- 10. Đokić, B. Geochemical characteristics of the grot mine flotation tailing (southeast Serbia), Doctoral Dissertation, Faculty of Mining and Geology, University of Belgrade, 2012.
- 11. Xiao, R., Wang, P., Mi, S., Ali, A., Liu, X., Li, Y., Guan, W., Li, R., Zhang, Z. Effects of crop straw and its derived biochar on the mobility and bioavailability in Cd and Zn in two smelter-contaminated alkaline soils. *Ecotoxicol. Environ. Saf.* 2019, 181, 155–163, https://doi.org/10.1016/j.ecoenv.2019.06.005.
- 12. Beiyuan, J., Awad, Y.M., Beckers, F., Wang, J., Tsang, D.C.W., Ok, Y.S., Wang, S.-L., Wang, H., Rinklebe, J. (Im)mobilization and speciation of lead under dynamic redox conditions in a contaminated soil amended with pine sawdust biochar. *Environ. Int.* 2020, 135, 105376, https://doi.org/10.1016/j.envint.2019.105376.
- 13. Gong, H., Zhao, L., Rui, X., Hu, J., Zhu N. A review of pristine and modified biochar immobilizing typical heavy metals in soil: Applications and challenges. *J. Hazard. Mater.* 2022, 432, 128668, https://doi.org/10.1016/j.jhazmat.2022.128668.
- 14. Ahmad, M., Rajapaksha, A.U., Lim, J.E., Zhang, M., Bolan, N., Mohan, D., Vithanage, M., Lee, S.S., Ok, Y.S. Biochar as a sorbent for contaminant management in soil and water: a review. *Chemosphere* 2014, 99, 19–33, https://doi.org/10.1016/j.chemosphere.2013.10.071.
- 15. Sachdeva, S., Kumar, R., Sahoo, P.K., Nadda, A.K., Recent advances in biochar amendments for immobilization of heavy metals in an agricultural ecosystem: A systematic review. *Environ. Pollut.* 2023, 319, 120937, https://doi.org/10.1016/j.envpol.2022.120937.
- 16. Gao, Y., Wu, P., Jeyakumar, P., Bolan, N., Wang, H., Gao, B., Wang, S., Wang, B. Biochar as a potential strategy for remediation of contaminated mining soils: Mechanisms, applications, and future perspectives, *J. Environ. Manage.* 2022, 313, 114973, https://doi.org/10.1016/j.jenvman.2022.114973.
- 17. Wang, J., Shi, L., Zhai, L., Zhang, H., Wang, S., Zou, J., Shen, Z., Lian, C., Chen, Y. Analysis of the long-term effectiveness of biochar immobilization remediation on heavy metal contaminated soil and

- the potential environmental factors weakening the remediation effect: A review. *Ecotoxicol. Environ.* Saf. 2021, 207, 111261, https://doi.org/10.1016/j.ecoenv.2020.111261.
- 18. Panwar, N.L., Pawar, A., Salvi, B.L. Comprehensive review on production and utilization of biochar. *SN Appl. Sci.* **2019**, *1*, 168, https://doi.org/10.1007/s42452-019-0172-6.
- 19. Yadav, A., Ansari, K.B., Simha, P., Gaikar, V.G., Pandit, A.B. Vacuum pyrolysed biochar for some amendment, *Resour.-Effic. Technol.* 2016, 2, S177-S185. https://doi.org/10.1016/j.reffit.2016.11.004
- 20. Pandey, B., Suthar, S., Chand, N. Effect of biochar amendment on metal mobility, phytotoxicity, so enzymes, and metal-uptakes by wheat (*Triticum aestivum*) in contaminated soils. *Chemosphere*, 2022 307, 135889, https://doi.org/10.1016/j.chemosphere.2022.135889.
- 21. Yoo, J.C., Beiyuan, J., Wang, L., Tsang, D.C., Baek, K., Bolan, N.S., et al. A combination of femeraterized biochar stabilization of metal-contaminated soils. *Sci. Total Environ.* **2018**, 616, 572–582, https://doi.org/10.1016/j.scitotenv.2017.10.310.
- 22. Khan, A.Z., Khan, S., Ayaz, T., Brusseau, M.L., Khan, M.A., Nawab, J., Muhammad, S., Popular wood and sugarcane bagasse biochars reduced uptake of chromium and lead by lettuce from mineral contaminated soil. *Environ. Pollut.* **2020**, *263*, 114446 https://doi.org/10.1016/j.envpol.2020.114446
- 23. Zhang, Y., Wang, J., Feng, Y.. The effects of biochar addition on soil physicochemical properties review. *Catena* 2021, 202, 105284, https://doi.org/10.1016/j.catena.2021.105284.
- 24. Ding, Y., Liu, Y., Liu, S., Li, Z., Tan, X., Huang, X., Zeng, G., Zhou, L., Zheng, B. Biochar improve soil fertility. A review. *Agron. Sustain. Dev.* 2016, 36, 1–18, https://doi.org/10.1007/s13593-016-0372-z
- 25. Palansooriya, K.N., Ok, Y.S., Awad, Y.M., Lee, S.S., Sung, J.-K., Koutsospyros, A., Moon, D.H. Impacts of biochar application on upland agriculture: a review. *J. Environ. Manag.* 2019, 234, 52–64. https://doi.org/10.1016/j.jenvman.2018.12.085.
- 26. Zhang, M., Xia, H., Riaz, M., Liu, B., Zeinab-El-Desouki, Jiang, C. Various benefication microorganisms colonizing on the surface of biochar primarily originated from the storage environment rather than soil environment. *Applied Soil Ecology* 2023, 182, 104700 https://doi.org/10.1016/j.apsoil.2022.104700.
- 27. Zhai, W.H., Zhai, L.M., Jia, R., Zhao, X.M., Chen, Y.X., Zhang, Z.M., Wei, Z. Response characteristics of nitrous oxide related microorganisms to biochar addition during chicken manuscomposting. *Process. Saf. Environ.* 2023, 169, 604-608, https://doi.org/10.1016/j.psep.2022.11.051
- 28. Wang, D., Lan, Y., Chen, W., Han, X., Liu, S., Cao, D., Cheng, X., Wang, Q., Zhan, Z., He, W. Tsix-year biochar retention interacted with fertilizer addition alters the soil organic nitrogen support and capacity in bulk and rhizosphere soil. *J. Environ. Manage.* 2023, 338, 1175. https://doi.org/10.1016/j.jenvman.2023.117757.
- 29. Kasozi, G.N., Zimmerman, A.R., Nkedi-Kizza, P., Gao, B. Catechol and humic acid sorption or range of laboratory-produced black carbons (Biochars). *Environ. Sci. Technol.* 2010, 44, 6189–6195.
- 30. Nguyen, D.H., Scheer, C., Rowlings, D.W., Grace, P.R. Rice husk biochar and crop resident amendment in subtropical cropping soils: effect on biomass production, nitrogen use efficiency greenhouse gas emissions. *Biol. Fertil. Soils* 2016, 52, 261–270, https://doi.org/10.1007/s00374-015-1074-4.