UNIVERSITY OF BELGRADE TECHNICAL FACULTY IN BOR CHAMBER OF COMMERCE AND INDUSTRY OF SERBIA



XIII International MINERAL PROCESSING and RECYCLING CONFERENCE

Editors: Grozdanka Bogdanović Milan Trumić



PROCEEDINGS



XIII INTERNATIONAL MINERAL PROCESSING and RECYCLING CONFERENCE

Editors: Grozdanka Bogdanović Milan Trumić

Belgrade, Serbia, 8 - 10 May 2019

XIII INTERNATIONAL MINERAL PROCESSING and RECYCLING CONFERENCE

PUBLISHER

University of Belgrade, Technical Faculty in Bor

FOR THE PUBLISHER DEAN: Prof. Dr Nada Štrbac

EDITORS

Prof. Dr Grozdanka Bogdanović Prof. Dr Milan Trumić

PROCEEDINGS COVER DESIGN Predrag Stolić

PRINTED BY Grafomed Trade doo, Bor, Serbia

Printed: 200 copies

CIP – Каталогизација у публикацији Народна библиотека Србије, Београд



Conference is financially supported by Republic of Serbia, Ministry of Education, Science and Technological Development

INTERNATIONAL SCIENTIFIC COMMITTEE

- Prof. Dr Milan Trumić (Serbia), President
- Prof. Dr Grozdanka Bogdanović (Serbia), Vice President
- Prof. Dr Takashi Nakamura (Japan)
- Prof. Dr Przemyslaw Boguslaw Kowalczuk (Norway)
- Prof. Dr Rraghupatruni Bhima Rao (India)
- Prof. Dr Hojae Shim (China)
- Prof. Dr Junbeum Kim (France)
- Prof. Dr Veena Sahajwalla (Australia)
- Prof. Dr Georgios N. Anastassakis (Greece)
- Prof. Dr Vasilis Fthenakis (USA)
- Prof. Dr Jakob Lamut (Slovenia)
- Dr Florian Kongoli (Canada)
- Prof. Dr Ivan Nishkov (Bulgaria)
- Prof. Dr Ofira Ayalon (Israel)
- Prof. Dr Ilhan Bušatlić (Bosnia & Herzegovina)
- Prof. Dr Adele Muscolo (Italy)
- Dr Evangelos Gidarakos (Greece)
- Prof. Dr Cipriana Sava (Romania)
- Prof. Dr Alejandro Rodriguez Pascual (Spain)
- Dr Stojan Simić (Bosnia & Herzegovina)
- Prof. Dr Zdenka Zovko Brodarac (Croatia)
- Dr Slavomir Hredzak (Slovakia)
- Prof. Dr Irena Grigorova (Bulgaria)
- Prof. Dr Vladimir Čablik (Czech Republic)
- Prof. Dr Nada Štrbac (Serbia)
- Prof. Dr Dejan Tanikić (Serbia)
- Prof. Dr Milan Antonijević (Serbia)
- Prof. Dr Vlada Veljković (Serbia)
- Prof. Dr Zoran Stević (Serbia)
- Prof. Dr Mira Cocić (Serbia)
- Prof. Dr Jovica Sokolović (Serbia)
- Prof. Dr Goran Vujić (Serbia)
- Prof. Dr Željko Kamberović (Serbia)
- Prof. Dr Miodrag Žikić (Serbia)
- Prof. Dr Milena Kostović (Serbia)

Prof. Dr Ljubiša Andrić (Serbia)

Prof. Dr Dušan Stanojević (Serbia)

Prof. Dr Marina Stamenović (Serbia)

Prof. Dr Mile Dimitrijević (Serbia)

Prof. Dr Dejan Ubavin (Serbia)

Doc. Dr Zoran Štirbanović (Serbia)

Doc. Dr Maja Trumić (Serbia)

Doc. Dr Vladimir Pavićević (Serbia)

Doc. Dr Vladimir Despotović (Serbia)

Dr Miroslav Ignjatović (Serbia)

Dr Zoran Stevanović (Serbia)

Dr Dragan Milanović (Serbia)

Dr Dragan Radulović (Serbia)

Dr Sonja Milićević (Serbia)

Dr Radmila Marković (Serbia)

ORGANIZING COMMITTEE

Prof. Dr Grozdanka Bogdanović (Serbia), President

Prof. Dr Milan Trumić (Serbia)

Dr Miroslav Ignjatović (Serbia)

Prof. Dr Jovica Sokolović (Serbia)

Doc. Dr Zoran Štirbanović (Serbia)

Doc. Dr Maja Trumić (Serbia)

M.Sc. Aleksandra Stojanović (Serbia)

M.Sc. Vladimir Nikolić (Serbia)

M.Sc. Dragana Marilović (Serbia)

M.Sc. Predrag Stolić (Serbia)

B.Sc. Katarina Balanović (Serbia)

Sandra Vasković, English language teacher (Serbia)

Dobrinka Trujić (Serbia)

TABLE OF CONTENTS

PLENARY LECTURES	1
Antonio Gutierrez Merma, Maurício Leonardo Torem, Ronald Rojas Hacha MINERAL BIOFLOTATION: A SHORT REVIEW OF MY RESEARCH GROUP EXPERIENCE Željko Kamberović	3
RECYCLING OF THE CRITICAL RAW MATERIALS FROM WASTE ELECTRONICS	17
SECTION LECTURE	19
Mira Cocić, Mihovil Logar OBTAINING THE APPLICABLE MATERIAL FROM THE FFW AND ZEOLITIC TUFF	21
PAPERS BY SECTIONS	29
Piyush Khatri, Puneet Choudhary, Brahma Deo, Parimal Malakar, Sourav Saran Bose, Gyanranjan Pothal, Partha Chattopadhyaya DETERMINATION OF SURFACE MOISTURE AND PARTICLE SIZE DISTRIBUTION OF COAL USING ON-LINE IMAGE PROCESSING Sonja Milićević, Sanja Martinović, Vladimir Jovanović, Milica Vlahović, Ndva Kanari Ana Bonović Marija Kajić	31
Ndue Kanari, Ana Popović, Marija Kojić DEVELOPMENT AND MECHANICAL PROPERTIES OF THE PELLETIZED FLY ASH	38
Maja Pačeškoska, Ružica Manojlović, Jarmila Trpčevska CHARACTERIZATION OF TWO TYPES OD NICKEL ORES AND ANALYSIS OF THE PROSPECTS OF NICKEL CONCENTRATION Farookh Sekh, Vineet Kumar	45
A CASE STUDY OF HEAVY MEDIA CYCLONE EFFICIENCY IMPROVEMENT AT TATA STEEL WEST BOKARO - A NOVEL APPROACH	53
Blagica Cekova, Viktorija Bezhovska, Afrodita Ramos CHARACTERISTICS OF RESIDUE OBTAINED FROM RED OPALITE WITH CHEMICAL ACTIVATION	59
Kucuk Mehmet Emin, Kinnarinen Teemu, Hakkinen Antti CHARACTERIZATION OF MINING AND PULP INDUSTRY SIDE STREAMS: PARTICLE	3,
CHARACTERISTICS AND CHEMICAL COMPOSITIONS Nevenka Mijatović, Anja Terzić, Ljiljana Miličić, Dragana Živojinović VALIDATION OF ICP-OES PROCEDURE FOR MAJOR AND TRACE ELEMENTS	64
DETERMINATION IN THE LEACHATES OF FLY ASH AND FLY ASH BASED COMPOSITES	70
Irina Pestriak, Valery V. Morozov, Galina P. Dvoychenkova, Erdenetuya Otchir INVESTIGATION AND DEVELOPMENT OF RECYCLED WATER CONDITIONING BY THE	77
ENRICHMENT OF COPPER-MOLYBDENUM ORES Blagica Cekova, Viktorija Bezhovska, Afrodita Ramos, Filip Jovanovski EXAMINATION OF ADSORPTIONAL ABILITY TO THE NATURAL RAW MATERIAL -	//
PERLITE FROM R. MACEDONIA Marinela Ivanova Panayotova, Vladko Toforov Panayotov	85
SET PLAN AND CRITICAL METALS	90

Aleksandar Pačevski, Janez Zavašnik, Aleš Šoster, Andreja Šestan, Aleksandar Luković, Ivana Jelić, Aleksandar Kremenović, Alena Zdravković, Suzana Erić,	
Danica Bajuk-Bogdanović MICRO - TO NANOSCALE TEXTURES OF ORE MINERALS: METHODS OF STUDY AND	
SIGNIFICANCE	98
Ivana Jelić, Janez Zavašnik, Predrag Vulić, Aleksandar Pačevski	90
MICRO - TO NANOSCALE TEXTURE OF GOLD-BEARING ARSENOPYRITE FROM THE	
	1.01
GOKČANICA LOCALITY, SERBIA	101
Vladimir Nikolić, Milan Trumić, Maja S. Trumić	104
INSTRUMENTAL METHODS FOR CHARACTERIZATION OF ZEOLITE	104
Valery V. Morozov, Ganbaatar Zorigt, Delgerbat Lodoy, Y. P. Morozov	
IMPROVEMENT OF OPTICAL METHODS ANALYSIS OF ORE GRADE AT OPTIMATION	
OF MINERAL PROCESSING PROCESSES	111
Dragan S. Radulović, Ljubiša Andrić, Milan Petrov, Darko Božović,	
Marko Pavlović	
OBTAINING FILLERS BASED ON LIMESTONE FROM DEPOSIT "BRIJEG"-ULCINJ FOR	
APPLICATIONS IN VARIOUS INDUSTRIES	119
Katarina Balanović, Milan Trumić, Maja Trumić	
EFFICIENCY OF ZEOLITE GRINDING AND ITS POTENTIAL APPLICATION	127
Veljko Savić, Vladimir Topalović, Srdjan Matijašević, Jelena Nikolić,	
Snežana Zildžović, Sonja Smiljanić, Snežana Grujić	
PRODUCTION OF GLASS- CERAMICS FROM COAL FLY ASH AND LIMESTONE	135
Ilhan Bušatlić, Nadira Bušatlić	
THE POSSIBILITY OF USING THE FLY ASH FROM THERMAL POWER PLANT	
"STANARI" DOBOJ IN THE DEVELOPMENT OF GEOPOLYMERS	141
Dragana Medić, Snežana Milić, Boban Spalović, Ivan Đorđević	
IDENTIFYING CHEMICAL COMPOSITION OF CATHODE MATERIALS IN LITHIUM-ION	
BATTERIES	148
Zoran Štirbanović, Predrag Mitrović, Zoran Stević, Jovica Sokolović,	
Zoran Milkić	
APPLICATION OF WASTE GLASS IN PRODUCTION OF INSULATORS	154
Buket Kabacaoglu, Birgul Benli	151
SILVER NANOPARTICLE SYNTHESIS AND USES IN SEPIOLITE-ALGINATE	
NANOCOMPOSITES FOR PROTECTIVE COATINGS	161
Tomas Vrbicky, Jiri Botula, Richard Prikryl	101
PROCESSING EXPERIMENTS OF FELDSPAR RAW MATERIAL USING COMBINED	1.00
MAGNETIC AND GRAVITY CONCENTRATING SEPARATIONS	168
Yrii Chugunov, Vladyslav Ivanchenko	4.50
ECO-TECHNOLOGY FOR COMPLEX PROCESSING OF ORES AND INDUSTRIAL WASTES	172
Symbat Dyussenova, Bagdaulet Kenzhaliyev, Rinat Abdulvaliyev,	
Sergey Gladyshev	
PROCESSING OF CHROMITE PLANT TAILINGS	178
O. V. Yurasova, T. A. Kharlamova, A. A. Gasanov, A. F. Alaferdov	
OPTIMIZATION OF THE PROCESS OF ELECTROCHEMICAL OXIDATION OF CERIUM IN	
THE PROCESSING OF RARE METALS RAW MATERIALS	183
Valentine A. Chanturiya, Igor Zh. Bunin, Maria V. Ryazantseva	
THE ALTERATIONS OF THE CALCIFEROUS MINERALS SURFACE PROPERTIES AND	
FLOATABILITY	190
Erdenezul Jargalsaikhan, Valery Morozov	
OPTIMIZATION OF FLOTATION GRINDING PROCESSES USING MODEL- BASED	
CRITERIA	197

Bijay Shankar Tiwari, Amit Ranjan, Ashwani Kumar, Bhalla Srinivas Rao		
ENHANCEMENT OF FLOTATION KINETICS THROUGH APPLICATION OF MODIFIER 20		
Jelena Čarapić, Vladan Milošević, Branislav Ivošević, Dejan Todorović,		
Zoran Bartulović, Vladimir Jovanović, Sonja Milićević		
INVESTIGATION OF THE FLOTATION PARAMETERS FOR THE ORE FROM THE		
"CEROVO-C2" DEPOSIT – CEMENTATION ZONE	208	
Jovica Sokolović, Rodoljub Stanojlović, Ljubiša Andrić, Zoran Štirbanović,		
Nikola Ćirić		
THE EFFECT OF DIFFERENT COLLECTORS ON THE FLOTATION RESULTS IN THE		
COPPER MINE MAJDANPEK	213	
Vineet Kumar, B. V. Sudhir Kumar		
A CASE STUDY OF EMULSIFYING THE COLLECTOR IN COAL FLOTATION TO IMPROVE		
THE SEPARATION EFFICIENCY OF FLOTATION CELL	219	
Degodya Elena Yurevna, Shavakuleva Olga Petrovna		
INFLUENCE OF REAGENTS ON PHYSICAL AND MECHANICAL PROPERTIES OF		
MINERALS	224	
Parveen Kumar Dhall, Himanshu Sarangi, Ranjan Kumar, Parag Mukherjee,		
Vineet Kumar		
A CASE STUDY OF FLOWABILITY IMPROVEMENT USING SUPER ABSORBENT		
POLYMER AT TATA STEEL NOAMUNMDI NDCMP	227	
Ilker Acar, Ozkan Acısli		
EFFECT OF SODIUM OLEATE ON HYDROPHOBICITY OF CALCITE	234	
Taissa Felisberto Rosado, Ronald Rojas Hacha, Mauricio Leonardo Torem,		
Antonio Gutierrez Merma		
UTILIZATION OF HYDROGEN BUBBLES IN ELECTROFLOTATION OF FINES OF IRON		
ORE TAILINGS USING A BIOSURFACTANT	239	
Antonio Gutiérrez Merma, Maurício Leonardo Torem, Vinicius de Jesus		
Towesend, Caroline D. Grossi		
BIOSORPTIVE FLOTATION OF NICKEL AND COBALT BY RHODOCOCCUS		
ERYTHROPOLIS	246	
Dragana Marilović, Maja Trumić, Milan Trumić, Ljubiša Andrić		
THE INFLUENCE OF pH VALUE ON DEINKING FLOTATION	253	
Andreza Rafaela Morais Pereira, Ronald Rojas Hacha, Antonio Gutierrez		
Merma, Mauricio Leonardo Torem		
RECOVERY OF HEMATITE FROM IRON ORE TAILING USING A BIOSURFACTANT		
FROM THE RHODOCOCCUS OPACUS STRAIN AS A COLLECTOR	258	
H. A. Oliveira, A. Azevedo, J. Rubio	200	
INNOVATIVE FLOCCULATION PROCESS FOR TREATING DISPERSED IRON		
TAILINGS BEARING WATERS	266	
Marcelo Carneiro Camarate, Maurício Leonardo Torem, Antonio Gutierrez	200	
Merma, Ronald Rojas Hacha		
SELECTIVE BIOFLOCCULATION OF HEMATITE USING THE YEAST CANDIDA		
STELLATA	268	
Arun Misra, Debaprasad Chakraborty, Bhargav Dhavala	200	
EVOLUTION OF COAL PROCESSING PRACTICES AT TATA STEEL	275	
Victor Atrushkevich	2/3	
UNDERGROUND COAL ENRICHMENT	281	
Aleksander K. Nikolaev, Sergey Yu. Avksentyev, Julia G. Matveeva	201	
DEVELOPMENT AND OPERATION OF HYDROTRANSPORT SYSTEMS UNDER SEVERE		
ENVIRONMENTAL CONDITIONS	207	
ENVINONMENTAL CONDITIONS	287	

Birgul Benli, Atacan Adem	
BOX-BEHNKEN EXPERIMENTAL DESIGN FOR MICROWAVE ENERGY ROASTING OF	
REFRACTORY GOLD FLOTATION CONCENTRATE	294
Pavel V. Aleksandrov, A. S. Medvedev, V. A. Imideev	
NICKEL-COPPER CONCENTRATES PROCESSING BY LOW-TEMPERATURE ROASTING	
WITH SODIUM CHLORIDE	300
Naguman P. Nigmadullayevich, Sherembayeva R. Tyulyukhanovna,	
Omarova N. Kakibayevna, Rakhimbekova A. Berikovna	
STUDYING THE PROCESS OF SULFURIC ACID TREATMENT OF OXIDIZED COPPER	308
Svetlana Bratkova, Anatolii Angelov, Elena Zheleva, Ekaterina Todorova,	
Stefan Stamenov, Emanuil Kozhuharov, Peter Delov, Elisaveta Valova,	
Zhivko Vasilev	
MULTI-DISCIPLINARY APPROACH FOR THE REHABILITATION OF HISTORICALLY	
DISTURBED LANDS	314
Aliya Mambetzhanova, Lyudmila Bolotova, Vladimir Luganov, Kulzira	
Mamyrbayeva, Tatyana Chepushtanova, Gulnar Gusseinova	
INVESTIGATION OF COPPER EXTRACTION FROM PREGNANT SOLUTIONS USING	
C-100 AND S-930/4880 PUROLITE ION EXCHANGE RESIN	321
Eugenia Panturu, Antoneta Filcenco-Olteanu, Aura Daniela Radu,	021
Marius Zlagnean	
URANIUM PURIFICATION INCREASING USING ULTRASOUNDS	325
Cyril Bourget, Jean-Yves Dumousseau, Keith Cramer	323
PRACTICAL ASPECTS OF OPERATING COPPER SOLVENT EXTRACTION PLANTS	332
Madali Naimanbayev, Nina Lochhova, Zhazira Baltabekova, Yerzhan Kuldeyev	332
RARE-EARTH METALS EXTRACTION OUT OF SULPHATE SOLUTION BY SORPTION	338
Luana Caroline da Silveira Nascimento, Maurício Leonardo Torem,	330
Ellen Cristine Giese, Luiz Carlos Bertolino	
FUNDAMENTALS OF NEODYMIUM SORPTION IN PALYGORSKITE	343
Farookh Sekh, Vineet Kumar	343
STUDY OF THE EFFECT OF NEW GENERATION DEWATERING AID CHEMICAL TO	
IMPROVISED DEWATERING KINETICS AND REDUCTION IN COAL CAKE MOISTURE	240
OF FINES COAL	349
Mihal Đuriš, Tatjana Kaluđerović Radoičić, Zorana Arsenijević	
MATERIAL HOLD-UP AND RESIDENCE TIME IN FLUIDIZED BED OF INERT	257
PARTICLES SLURRY DRYER	357
Andrey Goryachev, Evgenia Krasavtseva, Dmitry Makarov	
AMMONIUM COMPOUNDS IN THE TECHNOLOGIES OF COMPLEX PROCESSING OF	0.65
LOW-GRADE COPPER-NICKEL RAW MATERIALS IN THE ARCTIC CONDITIONS	365
Nikolay Simonski, Georgy Bozhilov, Stoyko Peev, Stilian Minkin,	
Elisaveta Valova	
DUNDEE PRECIOUS METALS CHELOPECH - INNOVATIVE SOLUTIONS FOR	0.54
EFFICIENT PRODUCTION IN HARMONY WITH NATURE	371
Lyubomir Ilchev, Nadezhda Davcheva-Ilcheva	
SUSTAINABLE ORE RESOURCE BASE AND CIRCULAR ECONOMY	379
Antoneta Filcenco-Olteanu, Marius Zlagnean, Eugenia Panturu,	
Aura Daniela Radu, Nicolae Tomus	
THE OXIDATIVE PROCESSES AND MIGRATION OF ELEMENTS IN HISTORICAL	
TAILINGS	386
Vladko Toforov Panayotov, R. Imhof, M. Panayotova	
A POSSIBILITY FOR PURIFICATION OF INDUSTRIAL EFFLUENTS FROM ARSENIC IN	
HIGH CONCENTRATIONS	394

I MIN WALLS C. D. W	
Ivan Milojković, Zorana Naunović, Novak Pušara, Sreten Beatović	
SOLID WASTE MANAGEMENT IN THE GACKO MINE AND THERMAL POWER PLANT	402
Viktorija Bezhovska, Blagica Cekova, Filip Jovanovski	
APPLICATION OF FLY ASH IN THE CONSTRUCTION INDUSTRY	410
Agapi Vasileiadou, S. Zoras, A. Dimoudi, A. Iordanidis, V. Evagelopoulos	
THE ENERGETIC POTENTIAL OF DIFFERENT BIO-WASTE SAMPLES COLLECTED	
FROM AN INTEGRATED WASTE MANAGEMENT PLANT	417
Marko Pavlović, Marina Dojčinović, Ljubiša Andrić, Dragan Radulović,	
Milan Petrov	
DETERMINATION OF THE CAVITATION RESISTANCE OF GLASS-CERAMIC SAMPLES	
BASED ON RAW BASALT AND INDUSTRIAL WASTE RAW MATERIALS FOR USE IN	
METALLURGY	423
Yelena Bochevskaya, Z. Karshigina, A. Sharipova, Z. Abisheva, E. Sargelova	
PHOSPHORIC SLAG - A TECHNOGENIC SOURCE OF RECEIVING "WHITE SOOT" AND	
CONCENTRATE OF RARE-EARTH METALS	430
Aleksandra Stanojković-Sebić, Zoran Dinić, Jelena Maksimović, Aleksandar	100
Stanojković, Radmila Pivić	
APPLIANCE OF METALLURGICAL SLAG AS A BY-PRODUCT OF THE STEEL INDUSTRY	
IN AMELIORATION OF ACID SOILS AND RESPONSES OF PARSLEY	437
Lyudmila Agapova, S. Kilibayeva, A. Zagorodnyaya, A. Sharipova, B.	437
Kenzhaliyev, Zh. Yakhiyayeva	
RECYCLING OF RHENIUM, NICKEL AND COBALT FROM THE WASTE OF HEAT-	445
RESISTANT ALLOYS	445
Roland Szabo, Mucsi Gabor	
EFFECT OF SIO2/AL2O3 MOLAR RATIO ON STRUCTURE AND MECHANICAL	.=0
PROPERTIES OF FLY ASH BASED GEOPOLYMER	452
Himanshu Tanvar, Nikhil Dhawan	
EXTRACTION OF RARE EARTH VALUES FROM DISCARDED CFL-S	459
Zoran Stević, Silvana Dimitrijević, Aleksandra Ivanović, Milan Jovanovic	
Stevan Dimitrijević	
RECOVERY OF COBALT FROM DIAMOND CORE DRILLING CROWNS	468
V. A. Luganov, T. A. Chepushtanova, G. D. Guseynova, K. K. Mamyrbayeva, O. S.	
Baigenzhenov, E. S. Merkibayev	
DEVELOPMENT OF TECHNOLOGY FOR GOLD-ARSENIC-COAL CONCENTRATES	
PROCESSING	475
Birgul Benli, Meltem Yildiz	
THERMODYNAMIC APPROACHES OF THE REMOVAL OF CYANIDE FROM WATER	
SOLUTIONS BY HALLOYSITE CLAYS	482
Markus Wilke, Laura Carbone, Marija Bakrac	
GEOSYNTHETICS IN SLUDGE DEWATERING AND SLUDGE LAGOON COVERS	489
Jelena Mićić, Una Marčeta, Bogdana Vujić, Višnja Mihajlović	
IDENTIFICATION OF FINAL DISPOSAL WAYS OF WASTE CLOTHES IN ZRENJANIN	
MUNICIPALITY	497
Jovanka Milićević, Milica Alimpić	1)/
RAISING ENVIRONMENTAL AWARENESS AS AN IMPORTANT FACTOR FOR	
IMPROVING PACKAGING WASTE MANAGEMENT	504
	504
Jelena Drobac-Petrović, Predrag Maksić, Vesna Alivojvodić,	
Marina Stamenović	F00
SUSTAINABLE GRAPHIC DESIGN: POSSIBILITIES OF PACKAGING	509

Predrag Maksić, Jelena Drobac Petrović, Vesna Alivojvodić, Marina	
Stamenović	
UPCYCLING DESIGN PROTOCOL: FUNCTIONAL INTERIOR DESIGN USING WASTE MATERIALS	516
Vladimir Pavićević, Darko Radosavljević, Ana Popović, Marina Stamenović,	310
Vesna Alivojvodić, Aleksandra Božić	
INSTITUTIONAL CRITERIA FOR INFRASTRUCTURE PROJECTS - CONDITION FOR	
SUSTAINABLE DEVELOPMENT	523
Dragana S. Božić, Nobuyuki Masuda, Radmila Marković, Masahiko Bessho,	323
Zoran Stevanović	
HOW IS THE PROBLEM OF ACID MINE DRAINAGE OF THE CLOSED MATSUO MINE	
SOLVED IN JAPAN	530
Grozdanka Bogdanović, Žaklina Tasić	330
REMOVAL OF COPPER IONS FROM WASTEWATER USING NATURAL ZEOLITE	535
Ecehan Aygul Gonul, Alican Mert, Birgul Benli	555
COLORING PERFORMANCE OF IRON OXIDE NANOPIGMENTS PREPARED FROM A	
SYNTHETIC ACID MINE DRAINAGE	541
Jovica Sokolović, Branislav Stakić, Suzana Stanković, Vojka Gardić,	511
Miloš Kirov	
REMOVAL OF OIL FROM WASTEWATER BY ANTHRACITE COAL	548
Dragana S. Božić, Milan Gorgievski, Velizar Stanković, Nada Štrbac,	010
Vesna Grekulović, Miljan Marković	
ADSORPTION ISOTHERMS FOR DESCRIBING THE MECHANISM OF COPPER IONS	
BIOSORPTION ONTO OAT STRAW	555
Ivana Smičiklas, Marija Egerić, Mihajlo Jović, Marija Šljivić-Ivanović,	555
Ana Mraković	
ZINC AND STRONTIUM REMOVAL EFFICIENCY BY THERMALY MODIFIED SEASHELL	
WASTE	561
Tatjana Šoštarić, Marija Petrović, Zorica Lopičić, Jelena Petrović,	
Marija Kojić, Marija Koprivica, Katarina Pantović Spajić	
APRICOT SHELLS AS BIOSORBENT FOR CU(II) IONS: DETERMINATION OF OPTIMAL	
ALKALINE TREATMENT CONDITIONS	568
Ana Popović, Sonja Milićević, Vladan Milošević, Branislav Ivošević, Jelena	
Čarapić, Dragan Povrenović	
HOMOGENEOUS FENTON PROCES FOR MINERALIZATION OF METHYLENE BLUE	575
Aleksandra Cvetković, Miroslava Marić, Darko Milošević	
POTENTIALS OF BIOMASS USE IN SERBIA	580
Miomir Mikić, Milenko Jovanović, Srđana Magdalinović, Daniela Urošević	
ENVIRONMENTAL RISKS OF MINING ACTIVITES	588
Miomir Mikić, Radmilo Rajković, Milenko Jovanović, Branislav Rajković	
ENVIRONMENTAL IMPACT OF MINING WASTE DISPOSAL	594
AUTHORS INDEX	599



XIII International Mineral Processing and Recycling Conference Belgrade, Serbia, 8-10 May 2019

University of Belgrade, Technical Faculty in Bor Vojske Jugoslavije 12, 19210 Bor, Serbia Tel. +381 30 424 555 Fax +381 30 421 078

DETERMINATION OF THE CAVITATION RESISTANCE OF GLASS-CERAMIC SAMPLES BASED ON RAW BASALT AND INDUSTRIAL WASTE RAW MATERIALS FOR USE IN METALLURGY

Marko Pavlović ^{1, #}, Marina Dojčinović ¹, Ljubiša Andrić ², Dragan Radulović ², Milan Petrov ²

¹University of Belgrade, Faculty of Technology and Metallurgy,
Belgrade, Serbia
²Institute for Technology of Nuclear and Other Mineral Raw Materials,
Belgrade, Serbia

ABSTRACT – The paper presents the results of the investigation of cavitation resistance of glass-ceramics based on basalt rocks from the Vrelo Kopaonik deposit and various waste industrial raw materials. The aim was to determine the possibility of using glass-ceramics as a substitute for metallic materials in the production of structural elements of mining and metallurgy equipment. The ultrasonic vibration method (with a stationary samples) was used for cavitation resistance testing, according to the ASTM G-32 standard. A change in the sample mass in function of the cavitation time was monitored for the evaluation of cavitation resistance. The level of degradation of the surface of the sample was quantified using the image analysis. The change in the morphology of the sample surface with the test time was followed by scanning electron microscopy.

Key words: basalt, cavitation resistance, mass loss, image analisis, constructions elements.

INTRODUCTION

Basalt is a cheap and wide spread raw material, which by melting and a certain cooling treatment can be used for the production of glass and glass ceramics with specific mechanical properties, high strength and low abrasiveness [1, 2]. It use for synthesis of new materials and products such as basalt wool, basalt fibers, armature, composite materials, which are used for the production of parts and equipment in the machinery industry, automotive industry, shipbuilding [3-6]. The basic properties of basalt, which influenced his choice for exploring cavitation resistance and assessing the possibilities of application in engineering practice, as substitutes for metallic materials, were: melting point 1300-1400 °C; high hardness 6.5 - 7 Mosh scale; density 2460 - 2960 kg/cm³; wear resistance; high resistance to acids, alkalis and heat; ecological and hygienic quality [7]. Cavitation is a phenomenon that

[#] corresponding author: pavlovic.marko38@gmail.com

comprises formation, growth and implosion (collapse) of bubbles in a liquid flow. During cavitation, when the bubbles collapse, high temperature and pressure (approximately 5000 °C and 1000 bar) develop locally in the a very short time (less than 1 μs) [8-10]. According to the literature data, in the conditions of cavitation stresses, the most common are metallic materials (steel and alumininum alloys), while ceramic materials are used less. There are no data on the examination and application of basalt in conditions of cavitation loads. It was also a motive to examine the cavitation resistance of basalt for the purpose of application for the construction of parts of equipment in mining and metallurgy.

MATERIAL AND METHODS

Olivine-pyrroxene basalt from the Vrelo-Kopaonik deposit (sample design: RB) is used as the starting material for the synthesis of samples for testing. Basalt was crushed and ground on size 10-15mm, mixed with 10 % of industrial waste materials (metallurgical slag and waste from the ceramic industry) and melted at a temperature of 1250 °C. Test samples, plate of dimensions (200x150x15) mm are cast in sandy molds. In order to reduce the internal stresses of the cast test plates, they are thermally treated according to the regime: heating at a temperature of 850 °C/2.5 h and cooling in a furnace to room temperature. Samples for testing of cavitation resistance of dimensions (10x10x10) mm were cut from the plates. Designation of glass-ceramic sample: CB. Table 1 shows the composition of the starting materials and the obtained glass-ceramics.

Compound	Raw basalt	Industrial waste	Basalt glass-ceramic (CB)
SiO ₂	56.21	27.98	51.15
Al ₂ O ₃	18.61	3.50	20.90
Fe ₂ O ₃	1.15	9.98	2.80
FeO	2.97	3.10	4.90
Mg0	3.40	0.98	3.55
Ca0	7,78	5.90	9.20
Na ₂ O	4.73	1.10	3.45
K ₂ O	3 37	0.80	2.50

Table 1. Chemical composition of raw materials and obtained glass-ceramics (%)

Basalt samples were analyzed using X-ray diffractometer, "Philips" model PW-1710. The microstructure of the samples was characterized with the scanning electronic microscope JEOL model JSM 6610 LV. In order to improve conductivity, the sample was vapoured with gold powder.

2.49

1.50

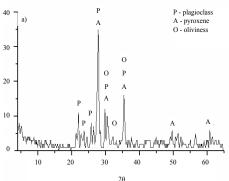
The ultrasonic vibration method (with a stationary samples) was used for cavitation resistance testing of samples. Characteristic parameters for this method (vibration frequency, amplitude at the top of the concentrator, distance between the tested sample and concentrator, water temperature, water flow) were selected according to ASTM G-32 standard and previous works [10, 11]. The water in the water bath cools the sample and keeps its temperature constant. A constant flow of water creates a pressure field that stimulates the implosion of cavitation bubbles on the surface of the test sample. In this way, the test sample is not exposed to

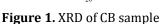
Cu+Zn+Pb

mechanical strains during the test. Selected sample time (min) is: 15; 30; 60; 120. After each test interval, the mass loss of the sample was measured by an analytical balance of accuracy of 0.1 mg. Samples were photographed before, during and at the end of the test. The formation and development of damage to the surface of the tested samples during the cavitation test was followed in correlation with the structure and properties of the refractory materials. Software sample analysis was performed in Image Pro Plus [12]. The morphology of the damaged surfaces was analyzed by a scanning electron microscope (SEM) Joel JSM 6610 LV. The level of degradation of the sample surface P/P0, % is determined, where P0 represents the surface of the samples with damages. The number of damage caused by the surface in the form of shallow pits, Np, and the average surface of the formed pits P_{av} , mm² were determined. All obtained results of damage to the surface of the samples at the time of the cavitation activity are illustrated by the diagrams.

RESULTS AND DISCUSSION

The mineral composition of a glass-ceramics based on basalt (CB) is shown on Figure 1. The most prevalent minerals are pyroxene, basic plagioclases and olivines. In Figure 2, SEM microphotograph of the CB samples are shown before the cavitation process. The basic structure of the samples is cryptocrystalline with the appearance of fine crystals. Bubbles of different sizes, which are filled with gas or glass are present in the structure. The present bubbles on the surface of the samples cause surface roughness and the appearance of pits. During the cavitation test, the changes of the present bubbles contained in the basalt base, as well as the present pits on the surface of the sample CB were monitored.





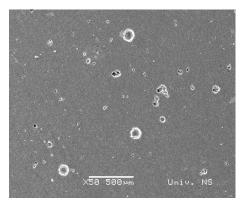


Figure 2. SEM microphotograph of CB sample

Figure 3 shows the results of the study of the formation and development of damage under the effect of cavitation for samples RB and CB using image analysis and Image Pro Plus software.

From figure 3a, it can be seen that the weight loss is expressed in samples of RB. A small weight loss of CB samples and a small level of surface damage under the effect

of cavitation is characteristic of CB samples, figure 3a, b. The number of pits formed on the surface of the CB sample is considerably smaller than the formed pits in the sample RB, figure 3d. The average surface of the formed pits is significantly lower in the CB sample compared to the RB samples, figure 3c. At the end of cavitation exposure damage to the surface of CB sample is 12 %, while damage to RB samples is greater than 35 %, shown in Figure 3b. This corresponds the results of determining the average surface of the formed pits, Pav shown in Figure 3c.

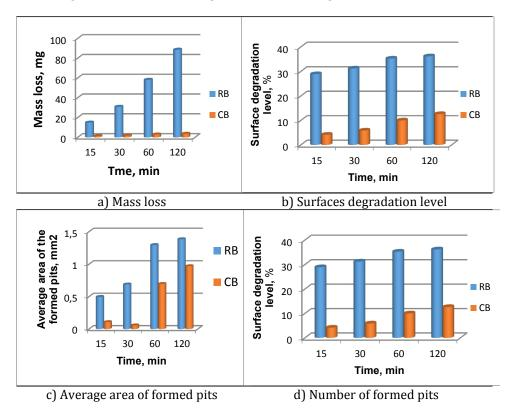
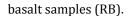


Figure 3. The formation and development of damage under the effect of cavitation for samples RB and CB

Figure 4 shows the appearance of the sample surface and profile lines obtained using the red filter, using Image Pro Plus software.

Calculated cavitation velocity as the ratio of total mass loss in relation to the time of cavitation is: for samples RB v=0.708 mg/min, while for CB samples v=0.058mg/min. From the results of the measurement of mass loss during the effect of cavitation and the result of image analysis, it can be concluded that glass-ceramics samples based on basalt have a satisfactory resistance to the effect of the cavitation.

The formation of pits is often found near the bubbles that exist in the basic mass of basalt. Further development of damage occurs at a low speed so that there is no danger of a greater loss of mass from the surface of the formed pits, which speaks in favor of greater safety in the work of glass ceramics (CB) samples compared to raw



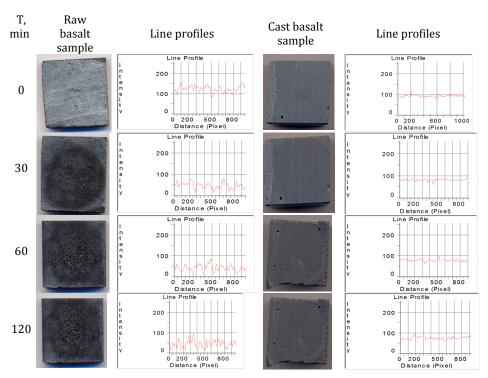


Figure 4. Photographs of RB and CB samples before and during the cavitation erosion testing after implementation of red filter and corresponding line profiles

The appearance of formed pits at the end of cavitation testing of RB and CB is shown on Figures 5 and 6. The mechanism of formation and growth of pits was monitored on an electronic microscope and shows a low rate of development of surface damage in CB samples and appearance of pits near the already existing bubble in the basic structure of glass-ceramics, Figure 6.




Figure 5. Deformed surface of RB sample

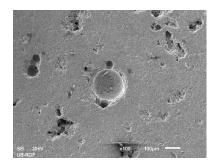


Figure 6. Deformed surface of CB sample

The profile lines indicate that the degradation is at the center of the sample surface, given the intensities of the edges of the profile lines that change and increase, from about 30 min exposure to 120 min, when significant surface area damage of the RB sample is present, Figure 4.

The results shown in Figure 4 correspond to the results of damage to the surface of RB and CB samples determined by applying image analysis on photographs of sample surfaces during the cavitation time, processed and analyzed using the Image Pro Plus software, shown in Figure 3b.

CONCLUSION

The paper investigated the formation and development of damage to the surface of the samples of the raw and cast basalt under the effect of cavitation. It has been shown that the structure of the glass-ceramics samples based on basalt (samples CB) is resistant to cavitation loads and can be applied in conditions of high temperatures and pressures that occur in a short period of time under cavitation conditions. The occurrence of shallow pits in the vicinity of already existing bubbles in the base of glass-ceramics does not damage the surface at cavitation velocity v=0.058mg/min in relation to the surface of raw basalt samples (RB) that are more damaged at cavitation speed of 0.708mg/min. The research has shown that increasing the content of waste materials in the basalt product supply contributes to the improvement of the economic, energy and ecological aspects of metallurgical and mining operations, as well as the waste recycling.

Acknowledgements:

The present research was financed by the Ministry of Education, Science and Technological Development of the Republic of Serbia as part of projects TR 35002 and 34006 for which the authors are grateful.

References

- 1. Beall, G. H., Rittler, H. L. (1976) Basalt glass ceramics. American Ceramic Society Bulletin, 55 (6), 579-582,
- 2. Karamanov, A., Ergul, S., Afyildiz, M., Pelino, M. (2008) Sinter -crystallization of a glass obtained from basaltic tuffs. Journal of Non-Crystalline Solids, 354 (2-9), 290-295,
- 3. Andrić, Lj., Aćimović, Z., Trumić, M., Prstić, A., Tanasković, Z. (2012) Specific characteristics of coating glazes based on basalt. Materials & Design, 39, 9-13.
- 4. Fiore, V., Di Bella, G., Valenza, A. (2011) Glass-basalt/epoxy hybrid composites for marine applications. Materials & Design, 32 (4), 2091-2099,
- 5. Aćimović, Z., Andrić, Lj., Milošević, V., Milićević, S. (2012) Wear resistance basalt production for application in mining industry. IX Simposium Metali i nemetali, Zenica BiH, Proceedings, 150-155,
- 6. Pavlović, M., Sarvan, M., Klisura, F., Aćimović, Z. (2016) Basalt Raw Material for Production of Aggregate for Modern Road and Rail Shourd. In Proceedings of 4th Conference Maintenace 2016, Zenica, B&H, 175-183,

- 7. Barth, T. F. W. (1952) Theoretical petrology. John Wiley and Sons, New Jork,
- 8. Franc, J-P., Michel, J-M. (2004) Fundamentals of cavitation (Fluid Mechanics and Its Applications). 76, Kluwer Academic Publischers, New York, Boston, Dordrecht, London, Moscow,
- 9. Dojčinović, M. (2007) Uticaj strukture na mehanizam razaranja čelika pod dejstvom kavitacije, (Dissertation), University of Belgrade, Faculty Technology and Metallurgy, Belgrade, Serbia,
- 10. ASRM Standard G32-98 Standard. (2000)Test method for cavitation erosion using vibratory apparatus. Annual Book of ASTM Standards, 107-120,
- 11. Image Pro Plus. (1993) The Proven Solution for Image Analysis. Media Cybernetics.